

INTERACTIVE VOCABULARY BOOKS INSTRUCTIONS

- Included in this packet: One Mother's Day Interactive Vocabulary Book. Please enjoy this freebie and check out the other Interactive Books in my store!
- One page will be your base (page 9.) The page that is the base of your book has the picture symbols on the right side. Leave that page whole. Cut the other pages in half (pages 3-8.) Hole punch and add on top of the left side of your base. Take the extra 12 icon cards (page 10) and use them as your interactive pieces. Laminate everything. Add Velcro to all parts of the book.
- As you read each page of the book, ask your student to find the correct interactive piece (on the right side) and attach it to
 the page on the left.











Moms are special people. We celebrate them on Mother's Day!








Moms take care of us when we are sick.






On Mother's Day, we can give our moms flowers.





We can help our moms in the garden.






We can give our moms hugs.

8

Speech Room News









On Mother's Day, moms like homemade presents.

Moms also like when you make them cards!








On Mother's Day, you can make your mom breakfast!

You might get to spend time with your grandmother too!





Make sure you spend time with your mom on Mother's Day and tell her how much you love her!

























Speech Room News

























I hank you for your purchase! Jenna



TERMS OF USE:: Copyright © 2015, Jenna Rayburn, MA, CCC-SLP, Speech Room News, LLC

www.TheSpeechRoomNews.com

- -Please take this copyright VERY seriously. These are my copyrighted materials. The ideas within this packet belong to Speech Room News, LLC, All rights reserved by author.
- -Permission to copy for single classroom use only. Electronic distribution limited to single classroom use only. To use in multiple classrooms, please purchase an additional user license.
- -Do not share this with other SLPs, Teachers or Parents. Please refer them to the SRN website!

DO NOT EMAIL THIS DOCUMENT TO ANYONE.... EVER.

- -Each page of this document is copyrighted. You may not claim any part of the document as your own.
- -You may not post any part of this document online or on a shared server.
- -If you want to share this resource on a blog, Pinterest, or other social media site please use the cover image and link directly to the product in my store.
- -If you have any questions about my Terms of Use, please email me: speechroomnews@gmail.com





Don't forget to leave feedback on TpT! Leaving feedback will earn credits to use for future purchases. Scan the OR code above to leave feedback!

Graphics From:

"This document was created using Smarty Symbols™ © 2010-2014. Smarty Symbols© is a registered trademark and the images are a copyright of Smarty Symbols, 2013. All rights reserved to Smarty Symbols, LLC. Used with permission. License #TPT017."







Check out these other Interactive Vocabulary Books!

